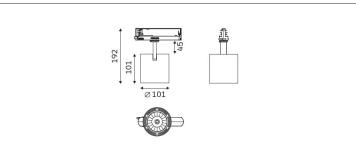
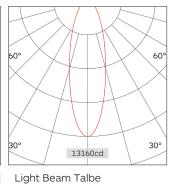
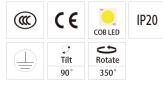


## 32.10111 High Lumen Pro Track Lighting









	Light Distribution	High lumen Pro Track Lighting
	Colour Temperature	2700/3000/3500/4000K
	Colour Rendition Index	CRI 90
	Optics	Reflector
	Beam Angle	18D/25D/47D/64D
	Track Phases	1 Circuit/ 3 Circuit
	Connected Load	32W
	Luminous Flux Of The Luminaire	4251 lm
	Luminaire Efficacy	132.8lm/W
	Colour Deviation	SDCM<5
	Light Source	LED
	LED Type	COB
	Dimming Method	Triac/0-10V/ Dali
	Cover Material	Aluminum
	Body Material	Aluminum
	IP Rating	IP20
	Housing Colour	Sandy White/ Sandy Black
	Weight	0.8Kg
	Technical Region	220-240V 50/60Hz

h(m)	E(lx)	D(m)
		25°
1.0	13160.81	0.44
2.0	3290.20	0.88
3.0	1462.31	1.32
4.0	822.55	1.76

5.0

High lumen track lights use LED technology, which is more energy efficient than traditional lighting products. Classic style rail fixtures often incorporate elements of traditional fixtures for a classic and elegant look.

526.43

2.20