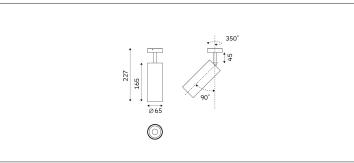
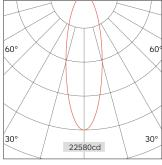



## 93.06511 FOS Surface Mounted Lighting









Light Distribution	Surface Mounted Lighting
Colour Temperature	2700/3000/3500/4000K
Colour Rendition Index	CRI 90
Optics	LENS
Beam Angle	1 <b>7</b> D/27D/36D/5 <b>1</b> D
Installation method	Surface Mounted
Connected Load	24W
Luminous Flux Of The Luminaire	2678m
Luminaire Efficacy	111lm/W
Colour Deviation	SDCM<5
Light Source	LED
LED Type	COB
Dimming Method	Triac/1-10V/ Dali
Cover Material	Aluminum
Body Material	Aluminum
IP Rating	IP20
Housing Colour	Sandy White/ Sandy Black
Weight	<b>0.85</b> Kg
Technical Region	220-240V 50/60Hz

30°	225	80cd	\ \	30°	
Light Beam Table					
H(M)	E(	lx)	[	)(M)	
				0	

H(M)	E(lx)	D(M)
		17°
1.0	22580.22	0.30
2.0	5645.06	0.60
3.0	2508.91	0.90
4.0	1411.26	1.20
5.0	903.21	1.50

Application areas: retail, museums, hospitality, residential, offices and lobbies.