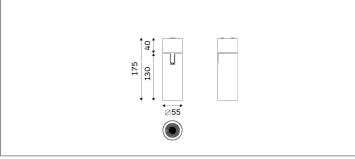
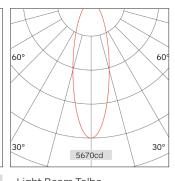



93.05511 ECO Surface Mounted Lighting









Light Distribution	Surface Mounted Lighting	
Colour Temperature	2700/3000/3500/4000K	
Colour Rendition Index	CRI 90	
Optics	LENS	
Beam Angle	16D/24D/35D	
Installation method	Surface Mounted	
Connected Load	15W	
Luminous Flux Of The Luminaire	1000lm	
Luminaire Efficacy	68m/W	
Colour Deviation	SDCM<5	
Light Source	LED	
LED Type	COB	
Dimming Method	Triac/1-10V/ Dali	
Cover Material	Aluminum	
Body Material	Aluminum	
IP Rating	IP20	
Housing Colour	Sandy White/ Sandy Black	
Weight	0.4Kg	
Technical Region	220-240V 50/60Hz	

Light Bea	.m raibe	
h(m)	E(lx)	D(m)
		24°
1.0	5567	0.42
2.0	1392	0.83
3.0	618	1.25
4.0	348	1.66
5.0	223	2.08

Application areas: retail, museums, hospitality, residential, offices and lobbies.